Eligible to Naturalize Fact Sheet



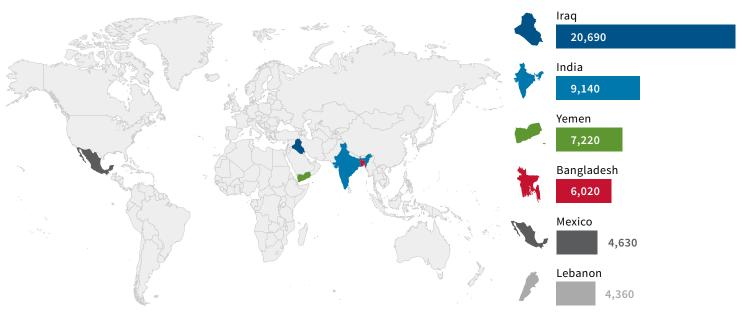
DETROIT-WARREN-DEARBORN, MI CORE BASED STATISTICAL AREA (CBSA)

Data Source: Office of Immigration Statistics

This fact sheet provides information on select characteristics of people with Lawful Permanent Residence (LPR) status, also known as Green Card holders. Generally, an LPR is eligible to become a naturalized U.S. citizen after meeting certain requirements. Providing more information on the eligible to naturalize population is in keeping with the Executive Order on Restoring Faith in Our Legal Immigration Systems and Strengthening Integration and Inclusion Efforts for New Americans (E.O. 14012).

Throughout our history, the United States has welcomed immigrants from all over the world who have helped shape and define our country. Granting citizenship to eligible lawful permanent residents is vital to our nation's security, economic prosperity, and a future built on the principles of the U.S. Constitution. Some of the benefits to becoming a U.S. citizen include the right to vote, traveling with a U.S. passport, bringing family members to the U.S., applying for federal jobs, and becoming an elected official.





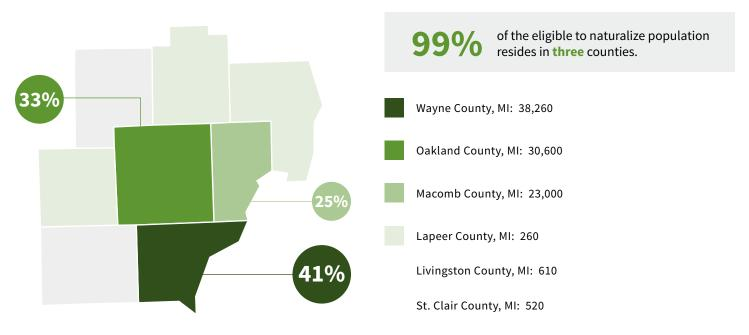


Number of Years in LPR Status

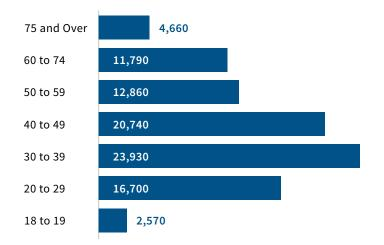
Generally, a Lawful Permanent Resident (or LPR) is eligible to become a naturalized U.S. citizen after meeting certain requirements such as length of time in LPR status; the length of time depends on the class of admission they were given as an LPR. LPRs by Category of Admission

• **3,680** Diversity 810 After meeting Other certain eligibility 13,520 Employment-based requirements, a person can gain LPR preferences status through employment, family 38,340 16,310 relationships, the Family-sponsored diversity visa Immediate relatives preferences of U.S. citizens program, or as a refugee or asylee, 20,590 among other ways. **Refugees and Asylees**

Concentration of Eligible to Naturalize in the Region



Eligible to Naturalize by Age



Eligible to Naturalize by Gender

53%	Ť	Ť	Ť	Ť	Ť	Ť	Ť	Ť	Ť	Ť
of persons eligible were	Ť	Ť	Ť	Ť	Ť	Ť	Ť	Ť	Ť	Ť
Female	Ť	Ť	Ť	Ť	Ť	Ť	ſ	ſ	Ť	Ť
47% of persons eligible were Male									ſ	
	Ť	Ť	Ť	Ť	Ť	Ť	Ť	ſ	Ť	Ť